

†IJESRT

INTERNATIONAL JOURNAL OF ENGINEERING SCIENCES & RESEARCH TECHNOLOGY

WIRELESS AUDIO DEBUGGER USING BLUETOOTH

S.REVATHY Assistant Professor^{*}, S.Sankara Narayanan Student, M.Sachin Kumar Student, V.Rangarajan Student

Computer Science, G.K.M College of Engineering and Technology, India

DOI: 10.5281/zenodo.439216

ABSTRACT

Audio debugger was introduced with the wired property till now, which had minor disadvantage. This above statement will be overcome by using wireless protocol with Bluetooth connectivity. Which will work with more efficiency concentrating on time, storage basis. Since now audio Bluetooth system has been debugged manually-causes system parts damage. So the new proposal includes software to overcome this major issue, with Bluetooth mechanism. First the service admin logins the application and uploads the file which has the audio Bluetooth system information. Which will check each recognized parts, with the valid button query-will be processed and return the states condition. If any button command does not give the desired result, it is marked as error and the particular part is debugged. This will be tracked in the button terminal. The processed debugging results is recorded by the admin to keep history of total number of services done.

KEYWORDS: Bluetooth, Audio system, Debugging.

INTRODUCTION

The system which was previously designed with wired configuration to access all the automobile components. The connectivity's which had complex issues with mixed wires with communicating ports. Altering all the screwed parts are done. Wired property which occupies space and increases workload. Right communication is required while connections happen with wiring, where necessary synchronization does slowly. Hardware property gets damaged with frequent use of that particular component.

The current system which has designed with wireless property. Communication happens with automobile hardware using Bluetooth connectivity. With the bandwidth range of 9600ms .EOL commands are used with the particular file in browsing window. Wireless system occupies minimum space. With Bluetooth connectivity increases speed and time efficiency. This proposed system Reduces the audio system parts damage. It is also Cost efficient.

Hardware Components:

- Laptop with Bluetooth connectivity.
- Aurdino Microcontroller kit.
- Ultrasonic sensors.
- Servo motor.
- Breadboard with connection wires

Software Components:

- Windows 8.1/windows 10
- Visual studio 2012



Architecture Diagram:

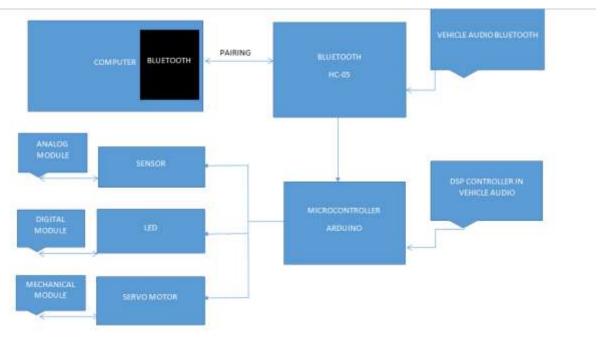


Fig 1

Computer Bluetooth:

Computer Bluetooth is known as the computer device Bluetooth i.e. Laptop Bletooth that's paired with the external Bluetooth.

Bluetooth HC05:

It is the Bluetooth sensor which is connected with the AURDINO microcontroller Kit works as a audio system Bluetooth gets paired with the computer Bluetooth.

Aurdino Microcontroller Kit:

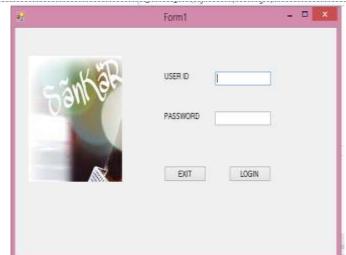
It is the major working part of the audio system where the operations of the system is carried over through this kit joins all the components together for the connectivity purposes.

Admin login page:

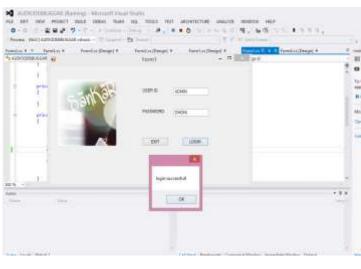
In this module, the service admin enters into the audio Bluetooth debugger application and logs in the application as an authenticated person. The application validates the login fields and if it is authenticated, the admin is entered into the application. If the values are wrong the user gets alert message to give valid credentials.



ISSN: 2277-9655 Impact Factor: 4.116 CODEN: IJESS7









Command line file upload:

The browsing of Hex file is done in this module. The Hex file which has the combination of Hexdata's, which is determined alphabetically in the specified Hex text file. The Hex file is a predefined file, which will be uploaded at that instance and file path is also been copied. If the path is valid the hex file gets browsed.



[Revathy* et al., 6(3): March, 2017]

ISSN: 2277-9655 Impact Factor: 4.116 CODEN: IJESS7

IC TM Value: 3.00					CODEN: IJI	ES
A AUDIODEBUGGAR (human) Minimoli Visual Fall Birl Will Mosch Billio Pelus Team O O E B J ? ? .	ROL TOOLS TEST				Guet Lawer (CH-Q) P = P	
Energia State Constant Constan	Form1	-	0 9 0		sensitives The Second	
	FASSWORD S	uari Na sama		form) brosse		
an a	÷	fie puth			carvat	

Fig 4

Bluetooth connectivity:

Now the comport values is analyzed from device manager in the pins and ports section. Then the designated port gets selected. The baud rate, i.e. the range of data to be transferred is fixed as 9600ms for Bluetooth-wireless connectivity.

912	-		Form2 - 🗆	- - ×	pro
1		Note:	bluetooth_setting		
20 20 20 20 20 20 20 20 20 20 20 20 20 2			COM PORT NUMBER COM4 BAUD RATE 9600		d 5 Ph
nie.			ок ех	T	
N				×	
B.olber	e.		WARNING!adminconnecting bluetooth with entere	d comport and baudrate	
				OK	
General D	diten.		Cased Disk (P)		

Fig 5

Control Buttons and tracking terminal:

This is the final form where all the specified actions are done in wireless nature. The mechanical support, analog and digital support are been tested here through microcontroller. The buttons which is been involved is to connect with the hardware part, then the desired Hex data gets opened –to pass the values. Then each buttons are evaluated simultaneously. The processed information gets tracked in terminal.



12	blueto	oth_setting .	
	42)	terminal_application_layer	
	File_name: <u>bodie.td</u> File_path: <u>CNUsers\Dat\Documents\he</u>		
	LED DN Server Ser	Fie_data	Tempial
	LED OFF Serve ++ Serve	6.0FF	
	connect deconnect Na ₁ ₁ ₁ ₂	and (



File_r	oath: <u>C:\Users\Deil\</u>	Documents \hexfile txt	File_data	Terminal:
LED ON	Sensor	Servo -	e b c	SEND : a RECEIVE : a SEND : d RECEIVE : t SEND : b RECEIVE : h SEND : c RECEIVE : h SEND : c RECEIVE : n SEND : f RECEIVE : a SEND : b RECEIVE : a SEND : b RECEIVE : abort
LED OFF	Servo ++	Servo OFF	d e f	
connect	disconnect	File_Load		
Buetooth_status				



CONCLUSION

The specified audio Bluetooth debugger gets evaluated using wireless property, which reduces the man powerwhere intelligence is used with microcontroller inside that automobile part. Then the part which is definitely not working is been identified and sent to debugging side. This whole system which consist following supportmechanical, analog, digital., which is been covered only for some parts in the automobile section. In upcoming future the update is fully handled with wireless medium for whole automobile parts.

REFERENCES

- [1] Yu Hua, Senior Member, IEEE, Hong Jiang, Fellow, IEEE, and Dan Feng, Member, IEEE. "Real-Time Semantic Search Using Approximate Methodology for Large-Scale Storage Systems" in IEEE TRANSACTIONS ON PARALLEL AND DISTRIBUTED SYSTEMS, VOL. 27, NO. 4, APRIL 2016.
- [2] Chunqiang Hu, Student Member, IEEE, Hongjuan Li, Xiuzhen Cheng, Fellow, IEEE, Xiaofeng Liao, Senior Member, IEEE, "Secure and Efficient data communication protocol for Wireless Body Area Networks" in IEEE TRANSACTIONS ON MULTI-SCALE COMPUTING SYSTEMS, VOL., NO., 11. 2015
- [3] Jianghong Wei, Wenfen Liu, Xuexian Hu, "Secure Data Sharing in Cloud Computing Using Revocable-Storage Identity-Based Encryption", in JOURNAL OF LATEX CLASS FILES, VOL. 14, NO. 8, AUGUST 2015

http://www.ijesrt.com

© International Journal of Engineering Sciences & Research Technology



ISSN: 2277-9655 Impact Factor: 4.116 CODEN: IJESS7

- [4] Andrea Saracino, Daniele Sgandurra, Gianluca Dini and Fabio Martinelli, "MADAM: Effective and Efficient Behavior-based Android Malware Detection and Prevention" in IEEE Transactions on Dependable and Secure Computing,2016
- [5] Lichun Li, Rongxing Lu, Senior Member, IEEE, and Cheng Huang, "EPLQ: Efficient Privacy-Preserving Location-Based Query Over Outsourced Encrypted Data" in IEEE INTERNET OF THINGS JOURNAL, VOL. 3, NO. 2, APRIL 2016